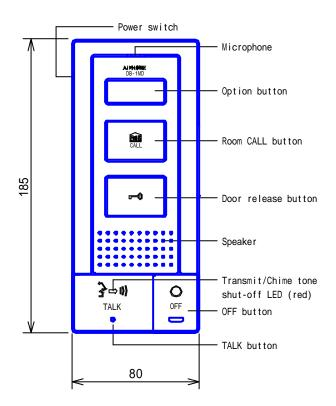
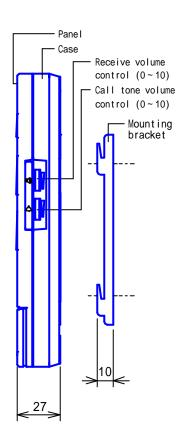
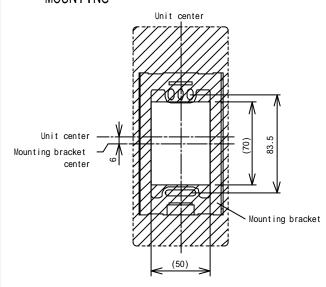
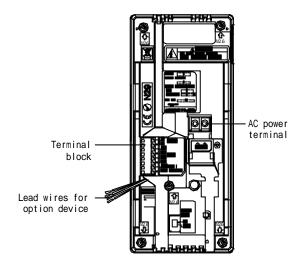
PRODUCT DRAWING





MOUNTING



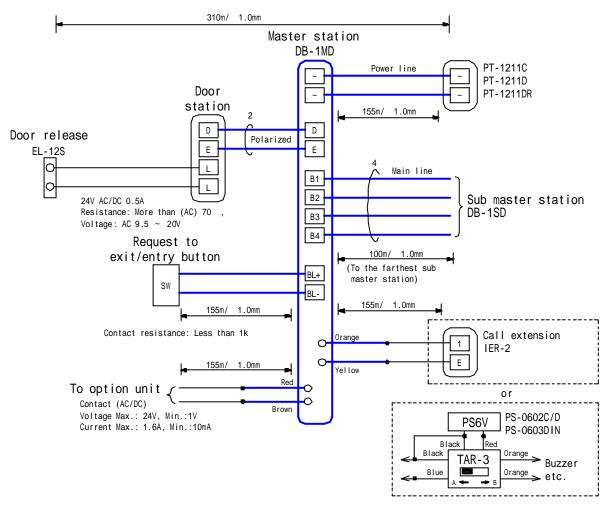


(): Opening cut out on the wall.

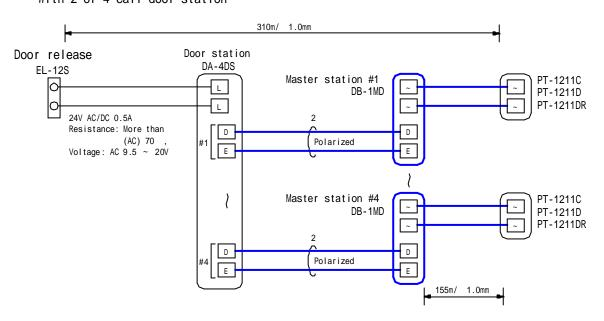
| DESCRIPTION | FIG. NAME | | UNIT | DATE |
|----------------|-----------------|------|----------|---------------|
| MASTER STATION | PRODUCT DRAWING | | mm | 25 June, 2009 |
| MODEL NO. | FIG.NO. | PAGE | REVISION | |
| DB-1MD | 32537-1-4 | 1/4 | 1 | AIPHONE |

WIRING DIAGRAM

With 1-call door station



With 2 or 4-call door station



| MASTER STATION WIRING DIAGRAM mm 25 June, 2009 MODEL NO. FIG.NO. PAGE REVISION DB-1MD 32537-2-4 2/4 1 | DESCRIPTION | FIG. NAME | | UNIT | DATE |
|---|----------------|----------------|------|----------|---------------|
| | MASTER STATION | WIRING DIAGRAM | | mm | 25 June, 2009 |
| DR-1MD 32537-2-4 2/4 1 AIPHONI | MODEL NO. | FIG.NO. | PAGE | REVISION | AIRUANE |
| BB TIMB | DB-1MD | 32537-2-4 | 2/4 | 1 | AIPHONE |

RESTRICTIONS

During communication with the entrance, talking and listening are not possible while DOOR RELEASE button is pressed.

Due to hands-free auto-voice actuation system, smooth voice switching may be hindered by voice strength of the opponent or ambient noise, etc.

One Call extension can be connected per residence.

The adjusting with call tone volume on the Master station does not vary the volume from Call extension.

Max. 4 sub master station can be connected per residence.

When connecting DB-1SD(s),


- 1 ~ 2 DB-1SD(s): Connect a specified AC Transformer to the 1st DB-1SD
- · 3~4 DB-1SDs: Connect a specified AC Transformer to each 1st and 3rd DB-1SDs

ID registration setting is necessary for each sub master station.

Communication ends if DOOR RELEASE button or Call button of door station is pressed during calling or room-to-room communication.

RESTRICTIONS ON WIRING

Power line(2) wired in separate sheath than main line(4).



Keep the intercom wires more than 30cm away from AC power lines (It causes noise in communication and malfunction).

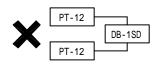
When using the existing cable run, the system may not work properly by type.

In that case, it becomes necessary to install a new cable.

For surface wiring, remove the cable jacket.

Absolutely do not set up parallel connections from 1 inside unit to multiple AC transformers.





| DESCRIPTION | FIG. NAME | | UNIT | DATE |
|----------------|--------------|------|----------|---------------|
| MASTER STATION | RESTRICTIONS | | mm | 25 June, 2009 |
| MODEL NO. | FIG.NO. | PAGE | REVISION | AIRUANE |
| DB-1MD | 32537-3-4 | 3/4 | 1 | AIPHONE |

FUNCTIONS

Calling door station/Communication by pressing TALK button (Max 1 min)/Ending communication by pressing OFF button.

Transmit LED is steadily lit in red while speaking.

Press-to-talk communication, after depressing TALK button approx. 1 sec. or more.

Room-to-room communication by pressing CALL button /communication max. 10 min.

Option button: Controls external device such as entrance light.

Activating door strike.

SETTING

0: OFF 10: HIGH
When the chime tone volume is 0, the LED continues to flash every 5 seconds during standby.

SPECIFICATIONS

| Power source | er source AC 15V. S | | upplied from AC transformer PT-1211C/D/DR. | | | | |
|---------------------------|---------------------|---|--|----------|--------------------------------|--|--|
| Type of communication | Open voic | Open voice hands-free auto-voice actuation | | | or Press-to-talk communication | | |
| Ambient temperature | 0 ~ 40 | 0 ~ 40 | | | | | |
| Sub master station | 4 units | | | | | | |
| Call extension | 1 unit | | | | | | |
| Number of request to | 4 | A | | | | | |
| exit/entry button | 1 unit | 1 unit | | | | | |
| Door release contact | More than | More than (AC) 70 , AC 9.5 ~ 20V | | | | | |
| Ontion unit | Contact (| Contact (AC/DC) | | | | | |
| Option unit | Voltage M | ax.: 24V, Min.:1V Cu | urrent Max.: 1.6A, Min.:10mA | | | | |
| Mounting | Surface w | wall mount | | | | | |
| Electrical box Single-gar | | gang box | | | | | |
| Housing | using Fire-reta | | ardant ABS plastic | | | | |
| Weight | Approx.28 | 30g (0.621bs.) | | | | | |
| Call tone Door call: | | I: Chime tone | | | | | |
| | | Room call: Chime tone | | | | | |
| Unit color Case: Po | | e: Pure white (N9.5 Munsell Approximation) | | | | | |
| Unit Color | Panel: Li | Panel: Light gray (5Y8/1 Munsell Approximation) | | | | | |
| DESCRIPTION | | FIG. NAME | | UNIT | DATE | | |
| MASTER STATION | | SPEC./FCN./SETTI | NG | mm | 25 June, 2009 | | |
| MODEL NO. | | FIG.NO. | PAGE | REVISION | AIBUANE | | |
| DB-1MD | | 32537-4-4 | 4/4 | 1 | AIPHONE | | |